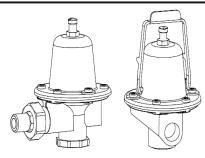
SUBMITTAL

a **xylem** brand A-430G

JOB:	REPRESENTATIVE:	
UNIT TAG:	ORDER NO.	DATE:
	SUBMITTED BY:	DATE:
CONTRACTOR:	APPROVED BY:	DATE:



Reducing Valves

Valves and Fittings

DESCRIPTION

B & G reducing valves protect heating and plumbing systems against excessive line pressures. They are factory set at specified limits although adjustment is easily made. Equipped with built-in-strainer and low inlet pressure check valve. Tail piece for union models is combination - ½" cooper sweat and ½" male NPT.

CONSTRUCTION

Wetted Parts: BODY, cast brass; DIAPHRAGM, EPT with special insert; CHECK VALVE, EPDM; SEAT, brass; STEM, brass with EPDM insert; VALVE PLATE, STAINER AND STRAINER NUT, brass.

Non-Wetted Parts: steel.

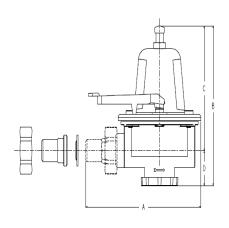
SIZES & PERFORMANCE

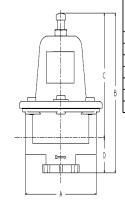
				ADJUSTABLE		
MODEL	PART	SIZE	FACTORY	RANGE PSIG	TACCING INFORMATION	OLIANITITY
NUMBER	NUMBER	INCHES	SETTING PSIG	LBS(Kg)	TAGGING INFORMATION	QUANTITY
B-38	110190	1/2 NPT	12	10-25		
B7-12	110196	3/4 NPT	12	10-25		
B-38TU	110191	1/2 UNION NPT/SWEAT	12	10-25		
FB-38*	110192	1/2 NPT	12	10-25		
FB-38TU*	110193	1/2 UNION NPT/SWEAT	12	10-25		
6	110194	1/2 NPT	45	25-60		·
7	110195	3/4 NPT	45	25-60		

MAXIMUM FLOW 5-1/2 – 6 GPM AT 125 PSIG INLET PRESSURE. MAXIMUM OPERATING TEMPERATURE 225°F(107°C) - MAXIMUM WORKING PRESSURE 125 PSIG (862 kPA)

*FAST FILL MODELS

APPROY





		SHIPPING				
MODEL NUMBER	A	В	С	D	WT. LBS. (kg)	
B-38	3-1/16 (77.8)	4-7/8 (123.8)	3-3/4 (95.3)	1-1/8 (28.6)	1-3/4 (0.8)	
B7-12	3 (76.2)	5-1/32 (127.8)	3-23/32 (94.5)	1-5/16 (33.3)	2-1/4 (1.0)	
B-38TU	4-31/32(126.2)	4-7/8 (123.8)	3-3/4 (95.3)	1-1/8 (28.6)	2 (0.9)	
FB-38	3-1/16 (77.8)	4-7/8 (123.8)	3-3/4 (95.3)	1-1/8 (28.6)	1-3/4 (0.8)	
FB-38TU	3-1/16 (77.8)	4-7/8 (123.8)	3-3/4 (95.3)	1-1/8 (28.6)	2 (0.9)	
6	3-1/16 (77.8)	4-7/8 (123.8)	3-3/4 (95.3)	1-1/8 (28.6)	1-3/4 (0.8)	
7	3 (76.2)	5-1/32 (127.8)	3-23/32 (94.5)	1-5/16 (33.3)	2-1/4 (1.0)	

TYPICAL SPECIFICATIONS

Furnish and install as shown on plans, a diaphragm operated Pressure Reducing Valve with brass body, low inlet pressure check valve and inlet strainer. The strainer must be easily removed without system shutdown.

The valve	seat,	strainer	and	stem	must	be	removable	and	of	non-corrosi	ve
material.											
					_		_				

Xylem Bell & Gossett, No. ______. Set @_____lbs

Xylem Inc. 8200 N. Austin Avenue Morton Grove, IL 60053 Phone: (847)966-3700 Fax: (847)965-8379

www.xyleminc.com/brands/bellgossett

